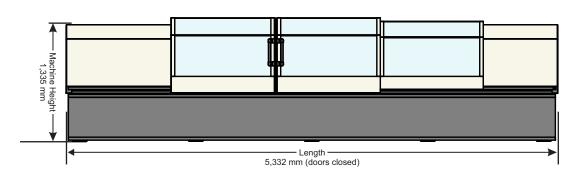
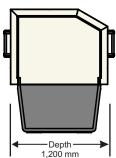


PRISM XL ENGRAVER **Specifications**

Machine Dimensions and Weight

Weight: 5,442 kg



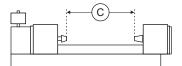


Cylinder Fixturing Options

Hollow Cylinder

Headstock: Direct Cone Tailstock: Live Center







Max Face Length

(C) 2,300 mm

Bore range

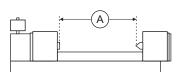
55 - 125 mm

Shafted Cylinder (3)

Headstock: 3-Jaw Chuck (200mm) Tailstock: Pointed Live Center







Max Overall Shafted

(A) 2,875 mm

Max Face Length

(B) 2,200 mm

Chuck throat diameter:

55 mm

Shaft diameter

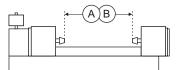
10 - 100 mm

Max swallow depth: 79 mm

Both Shafted and Hollow (3)

Headstock: Inner/Outer Cone Tailstock: Two Live Centers





Max Overall Shafted

(A) 2,725 mm

Max Face Length

(B) 2,125 mm

(C) 2,425 mm

Bore Range (diameter)

Outer 75 - 115 mm

Shaft diameter

Inner 26 - 68 mm

Hollow Cylinders

Headstock: 3-Jaw Chuck with Cone/Arbor Tailstock: Two Live Centers







Max Overall Shafted

(A) 2,875 mm

Max Face Length

(B) 2,200 mm

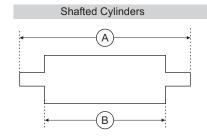
(C) 2,150 mm

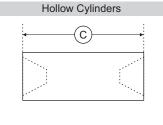
Bore Range 55 - 125 mm

Cylinder Data

350 - 1200 mm (1) Circumference range

Weight maximum 500 kg Allowable cylinder taper (2) 75 µm Allowable runout 50 µm Copper hardness 190 to 230 HV Deviation of copper hardness +/-5 HV





- (1) Maximum physical cylinder sizes. Engraveable Circumferences depend upon applied engrave head, engraving frequency, screen, and screen angle range.

 (2) See Site Survey 9800-3143 for complete details. *Weight does not include cylinder.
- (3) These values assume a shafted cylinder with 300 mm shafts on both ends. To ensure fit, your cylinder drawings must be sent to Ohio GT.





PRISM

Machine Technical Data			
Environmental Temperature	20 - 25°C, 40-65% relative humidity, non-condensing		
Heat dissipation	1.5kW		
Floor bowing under load	0.2 mm/m		
	Execution according to DIN 18202		
	Do not use intermediate floors or support beams as machine foundation		
Maximum allowable floor vibration	Peak to Peak Amplitude	Frequency	
	3.8 µm	2 - 8 Hz	
	2.5 µm	9 - 15 Hz	
	1.5 µm	16 - 21 Hz	
	1.0 µm	>21 Hz	
Connections			
	Power	Voltage	FrequencyFuse
Power supply	5.00 kVA	1x220V +/- 3%	50/60Hz +/- 1%25A
	5.00 kVA	1x230V +/- 3%	50/60Hz +/- 1%25A
	5.00 kVA	1x240V +/- 3%	50/60Hz +/- 1%25A
Communication	Ethernet for Collage Interface. Internet connection, ideally via Collage computer, for TeamViewer remote support is strongly suggested		

Ohio Gravure Technologies Inc. • 1241 Byers Road • Miamisburg Ohio 45432 • USA +1 937 428 1700 • sales@OhioGT.com • www.OhioGT.com